Specifications



① Discontinued

flush mounted orange illum selector switch head 2-position stay put cp white

ZB5FK1253C1

() Discontinued on: Jun 30, 2020

Main

Range Of Product	Harmony XB5				
Product Or Component Type	Head for illuminated selector switch				
Product Compatibility	Integral LED				
Device Short Name	ZB5				
Bezel Material	Plastic colour plated white				
Mounting Diameter	30.5 mm				
Head Type	Built-in-flush				
Sale Per Indivisible Quantity	1				
Shape Of Signaling Unit Head	Round				
Type Of Operator	stay put				
Operator Profile	Orange standard handle				
Operator Position Information	2 positions 90°				

Complementary

Cad Overall Width	37 mm				
Cad Overall Height	37 mm				
Cad Overall Depth	46 mm				
Net Weight	0.03 kg				
Mechanical Durability	1000000 cycles				
Electrical Composition Code	M3 for <4 contacts using single blocks in front mounting with integral LED M6 for <2 contacts using single blocks in front mounting with integral LED and transformer M10 for <2 contacts using single blocks in front mounting with integral LED MF1 for <2 contacts using single blocks in front mounting with integral LED M4 for <4 contacts using single and double blocks in front mounting with integral LED				
Device Presentation	Basic element				

Environment

Protective Treatment	тн	
Ambient Air Temperature For Storage	-4070 °C	
Ambient Air Temperature For Operation	-4070 °C	
Overvoltage Category	roltage Category Class II conforming to IEC 60536	

Ip Degree Of Protection	IP66 conforming to IEC 60529 IP67				
Nema Degree Of Protection	NEMA 13 NEMA 4X				
Resistance To High Pressure Washer	7000000 Pa at 55 °C, distance : 0.1 m				
Ik Degree Of Protection	IK03 conforming to IEC 50102				
Standards	UL 508 EN/IEC 60947-5-4 CSA C22.2 No 14 EN/IEC 60947-5-1 EN/IEC 60947-5-5 JIS C8201-5-1 EN/IEC 60947-1 JIS C8201-1				
Product Certifications	CSA DNV UL listed LROS (Lloyds register of shipping) GL BV				
Vibration Resistance	5 gn (f= 2500 Hz) conforming to IEC 60068-2-6				
Shock Resistance	30 gn (duration = 18 ms) for half sine wave acceleration conforming to IEC 60068-2-27 50 gn (duration = 11 ms) for half sine wave acceleration conforming to IEC 60068-2-27				

Packing Units

Unit Type Of Package 1	PCE
Number Of Units In Package 1	1

Sustainability

Green PremiumTM label is Schneider Electric's commitment to delivering products with best-inclass environmental performance. Green Premium promises compliance with the latest regulations, transparency on environmental impacts, as well as circular and low-CO₂ products.

Guide to assessing product sustainability is a white paper that clarifies global eco-label standards and how to interpret environmental declarations.

Learn more about Green Premium >

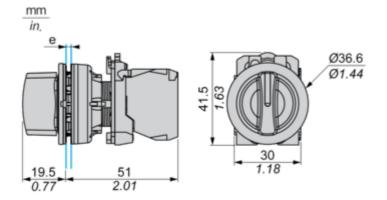
Guide to assess a product's sustainability >

Well-being performance

Reach Free Of Svhc	
Toxic Heavy Metal Free	
Mercury Free	
Rohs Exemption Information	Yes
Reach Regulation	REACh Declaration
Eu Rohs Directive	Pro-active compliance (Product out of EU RoHS legal scope) EU RoHS Declaration
China Rohs Regulation	China RoHS declaration
California Proposition 65	WARNING: This product can expose you to chemicals including: Di-isodecyl phthalate (DIDP), which is known to the State of California to cause birth defects or other reproductive harm. For more information go to www.P65Warnings.ca.gov

Dimensions Drawings

Dimensions



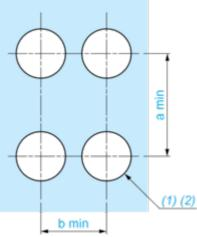
e: Clamping thickness: 1 to 6 mm / 0.04 to 0.24 in.

Product data sheet ZB5FK1253C1

Mounting and Clearance

Panel Cut-out for Pushbuttons, Switches and Pilot Lights (Finished Holes, Ready for Installation)

Connection by Screw Clamp Terminals or Plug-in Connectors



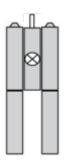
(1) Diameter on finished panel or support

(2) Ø30.75 mm recommended (Ø30.5 $_{0}^{+0.5}$) / Ø1.21 in. recommended (Ø1.20 in. $_{0}^{+0.0196}$)

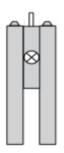
Connections	a in mm	a in in.	b in mm	b in in.
By screw clamp terminals or plug-in connector	40	1.57	40	1.57
By Faston connectors	45	1.77	40	1.57

Technical Description

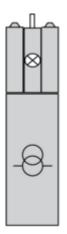
Electrical Composition Corresponding to Code M3



Electrical Composition Corresponding to Code M4



Electrical Composition Corresponding to Codes M6 and P2



Electrical Composition Corresponding to Codes M5, M10, MF1, MR1 and MF2



Legend

Single contact



Double contact



Light block



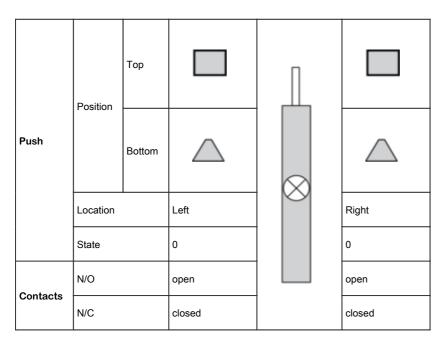
Possible location



Sequence of Contacts Fitted to 2-position Selector Switch Body

Position 315°





Position 45°



		Тор		_	
Push	Position	Bottom			
	Location		Left	\otimes	Right
	State		1		1
	N/O		closed		closed
Contacts	N/C		open		open