



brushless dc motor 24..48 V -Ethernet Powerlink interface - L = 174 mm - 38:1

ILE2P661PC1A2

- ! Discontinued on: Mar 31, 2023
- ! To be end-of-service on: Dec 31, 2026

Main

Range Of Product	Lexium integrated drive
Product Or Component Type	Motion integrated drive
Device Short Name	ILE
Motor Type	Brushless DC motor
Number Of Motor Poles	6
Network Number Of Phases	Single phase
[Us] Rated Supply Voltage	48 V 24 V
Network Type	DC
Communication Interface	Ethernet Powerlink, integrated
Length	174 mm
Winding Type	Medium speed of rotation and medium torque
Electrical Connection	Industrial connector
Holding Brake	Without
Gear Box Type	Straight teeth gear, 3 stages
Reduction Ratio	38:1 (75:2)
Nominal Speed	107 rpm at 24 V 133 rpm at 48 V
Nominal Torque	7.3 N.m at 24 V 7.3 N.m at 48 V

Complementary

Transmission Rate	100 Mbits
Mounting Support	Flange
Motor Flange Size	66 mm
Number Of Motor Stacks	1
Centring Collar Diameter	16 mm
Centring Collar Depth	4 mm
Number Of Mounting Holes	4
Mounting Holes Diameter	4.4 mm
Circle Diameter Of The Mounting	73.54 mm

Feedback Type	BLDC encoder
Shaft End	Keyed
Second Shaft	Without second shaft end
Shaft Diameter	10 mm
Shaft Length	25 mm
Key Width	16 mm
Supply Voltage Limits	1855.2 V
Current Consumption	7000 mA peak 5500 mA maximum continuous
Associated Fuse Rating	16 A
Commissioning Interface	RS485 Modbus TCP (9.6, 19.2 and 38.4 kbauds)
Input/Output Type	4 signals (each be used as input or output)
Voltage State 0 Guaranteed	-34.5 V
Voltage State 1 Guaranteed	1530 V
Discrete Input Current	10 mA at 24 V on/STO_A for safety input 3 mA at 24 V on/STO_B for safety input 2 mA at 24 V for 24 V signal interface
Discrete Output Voltage	2325 V
Maximum Switching Current	100 mA per output 200 mA total
Protection Type	Overload of output voltage Safe torque off Short circuit of the output voltage
Maximum Supply Current	0.1 A (power stage disabled) 6.8 A at 24 V 3.8 A at 48 V
Maximum Supply Current Nominal Output Power	6.8 A at 24 V
	6.8 A at 24 V 3.8 A at 48 V 119 W at 48 V
Nominal Output Power	6.8 A at 24 V 3.8 A at 48 V 119 W at 48 V 95 W at 24 V
Nominal Output Power Peak Stall Torque	6.8 A at 24 V 3.8 A at 48 V 119 W at 48 V 95 W at 24 V 13.07 N.m at 24 V 13.07 N.m at 48 V
Nominal Output Power Peak Stall Torque Continuous Stall Torque	6.8 A at 24 V 3.8 A at 48 V 119 W at 48 V 95 W at 24 V 13.07 N.m at 24 V 13.07 N.m at 48 V
Nominal Output Power Peak Stall Torque Continuous Stall Torque Detent Torque	6.8 A at 24 V 3.8 A at 48 V 119 W at 48 V 95 W at 24 V 13.07 N.m at 24 V 13.07 N.m at 48 V 8.3 N.m 3 N.m
Nominal Output Power Peak Stall Torque Continuous Stall Torque Detent Torque Speed Feedback Resolution	6.8 A at 24 V 3.8 A at 48 V 119 W at 48 V 95 W at 24 V 13.07 N.m at 24 V 13.07 N.m at 48 V 8.3 N.m 3 N.m 12 points/turn motor 0.8° gearbox output
Nominal Output Power Peak Stall Torque Continuous Stall Torque Detent Torque Speed Feedback Resolution Accuracy Error	6.8 A at 24 V 3.8 A at 48 V 119 W at 48 V 95 W at 24 V 13.07 N.m at 24 V 13.07 N.m at 48 V 8.3 N.m 3 N.m 12 points/turn motor 0.8° gearbox output +/- 0.5 point
Nominal Output Power Peak Stall Torque Continuous Stall Torque Detent Torque Speed Feedback Resolution Accuracy Error Maximum Torsional Backlash	6.8 A at 24 V 3.8 A at 48 V 119 W at 48 V 95 W at 24 V 13.07 N.m at 24 V 13.07 N.m at 48 V 8.3 N.m 3 N.m 12 points/turn motor 0.8° gearbox output +/- 0.5 point 1 °
Nominal Output Power Peak Stall Torque Continuous Stall Torque Detent Torque Speed Feedback Resolution Accuracy Error Maximum Torsional Backlash Rotor Inertia	6.8 A at 24 V 3.8 A at 48 V 119 W at 48 V 95 W at 24 V 13.07 N.m at 24 V 13.07 N.m at 48 V 8.3 N.m 3 N.m 12 points/turn motor 0.8° gearbox output +/- 0.5 point 1 ° 211 kg.cm²
Nominal Output Power Peak Stall Torque Continuous Stall Torque Detent Torque Speed Feedback Resolution Accuracy Error Maximum Torsional Backlash Rotor Inertia Maximum Mechanical Speed	6.8 A at 24 V 3.8 A at 48 V 119 W at 48 V 95 W at 24 V 13.07 N.m at 24 V 13.07 N.m at 48 V 8.3 N.m 3 N.m 12 points/turn motor 0.8° gearbox output +/- 0.5 point 1 ° 211 kg.cm² 133 rpm 200 N (long-term operation)
Nominal Output Power Peak Stall Torque Continuous Stall Torque Detent Torque Speed Feedback Resolution Accuracy Error Maximum Torsional Backlash Rotor Inertia Maximum Mechanical Speed Maximum Radial Force Fr	6.8 A at 24 V 3.8 A at 48 V 119 W at 48 V 95 W at 24 V 13.07 N.m at 24 V 13.07 N.m at 48 V 8.3 N.m 3 N.m 12 points/turn motor 0.8° gearbox output +/- 0.5 point 1 ° 211 kg.cm² 133 rpm 200 N (long-term operation) 200 N (short-term operation)
Nominal Output Power Peak Stall Torque Continuous Stall Torque Detent Torque Speed Feedback Resolution Accuracy Error Maximum Torsional Backlash Rotor Inertia Maximum Mechanical Speed Maximum Radial Force Fr Maximum Axial Force Fa	6.8 A at 24 V 3.8 A at 48 V 119 W at 48 V 95 W at 24 V 13.07 N.m at 24 V 13.07 N.m at 48 V 8.3 N.m 12 points/turn motor 0.8° gearbox output +/- 0.5 point 1 ° 211 kg.cm² 133 rpm 200 N (long-term operation) 200 N (short-term operation) 10 N (long-term operation) 2500 h bearing short-term operation)
Nominal Output Power Peak Stall Torque Continuous Stall Torque Detent Torque Speed Feedback Resolution Accuracy Error Maximum Torsional Backlash Rotor Inertia Maximum Mechanical Speed Maximum Radial Force Fr Maximum Axial Force Fa Service Life In Hours	6.8 A at 24 V 3.8 A at 48 V 119 W at 48 V 95 W at 24 V 13.07 N.m at 24 V 13.07 N.m at 48 V 8.3 N.m 3 N.m 12 points/turn motor 0.8° gearbox output +/- 0.5 point 1 ° 211 kg.cm² 133 rpm 200 N (long-term operation) 200 N (short-term operation) 10 N (long-term operation) 80 N (short-term operation) 2500 h bearing short-term operation 15000 h bearing short-term operation

Environment

Standards	EN 50347 EN/IEC 61800-3 IEC 61800-3, Ed 2 EN 61800-3:2001, second environment EN/IEC 50178 IEC 60072-1 EN 61800-3: 2001-02
Product Certifications	UL cUL TÜV
Ambient Air Temperature For Operation	4055 °C (with power derating of 2 % per °C) 040 °C (without derating)
Permissible Ambient Air Temperature Around The Device	105 °C power amplifier 110 °C motor
Ambient Air Temperature For Storage	-2570 °C
Operating Altitude	<= 1000 m without derating
Relative Humidity	1585 % without condensation
Vibration Resistance	20 m/s² (f= 10500 Hz) 10 cycles conforming to EN/IEC 60068-2-6
Shock Resistance	150 m/s² 1000 shocks conforming to EN/IEC 60068-2-29
Ip Degree Of Protection	IP41 shaft bushing: conforming to EN/IEC 60034-5 IP54 total except shaft bushing: conforming to EN/IEC 60034-5

Packing Units

Unit Type Of Package 1	PCE
Number Of Units In Package 1	1
Package 1 Height	8.0 cm
Package 1 Width	18.5 cm
Package 1 Length	35.5 cm
Package 1 Weight	2.8 kg

Contractual warranty

Warranty 18 months

Sustainability

Green PremiumTM label is Schneider Electric's commitment to delivering products with best-inclass environmental performance. Green Premium promises compliance with the latest regulations, transparency on environmental impacts, as well as circular and low-CO₂ products.

Guide to assessing product sustainability is a white paper that clarifies global eco-label standards and how to interpret environmental declarations.

Learn more about Green Premium >

Guide to assess a product's sustainability >





Transparency RoHS/REACh

Well-being performance



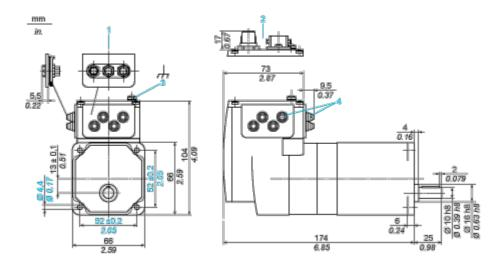
Certifications & Standards

Reach Regulation	REACh Declaration
Eu Rohs Directive	Pro-active compliance (Product out of EU RoHS legal scope)
China Rohs Regulation	China RoHS declaration
Environmental Disclosure	Product Environmental Profile
Weee	The product must be disposed on European Union markets following specific waste collection and never end up in rubbish bins
Circularity Profile	End of Life Information
California Proposition 65	WARNING: This product can expose you to chemicals including: Lead and lead compounds, which is known to the State of California to cause cancer and birth defects or other reproductive harm. For more information go to www.P65Warnings.ca.gov

Dimensions Drawings

Integrated Drive with Straight Teeth Gear

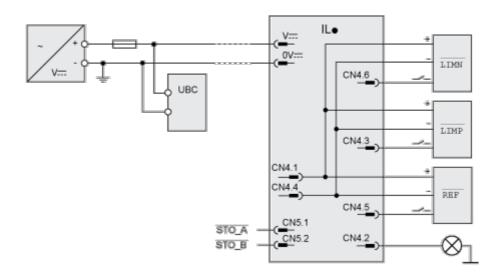
Dimensions



- 1 Accessories: I/O signal insert with industrial connectors
- 2 Option: industrial connectors
- 3 Earth (ground) terminal
- 4 Accessories: cable entries $\emptyset = 3 \dots 9 \text{ mm}/0.12 \dots 0.35 \text{ in.}$

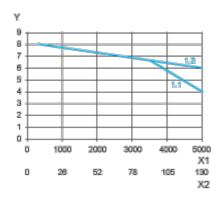
Connections and Schema

Connection Example with 4 I/O Signals



Performance Curves

Torque Characteristics



- X1 Speed of rotation of motor in rpm
- X2 Speed of rotation of gearing in rpm
- Y Torque in Nm
- 1.1 Max. torque at 24 V
- 1.2 Max. torque at 36 V