



① Discontinued

brushless dc motor 24..48 V - EtherCAT interface - L = 174 mm - 54:1

ILE2E661PB1A3

- Discontinued on: Nov 9, 2020
- ! End-of-service on: Nov 30, 2020

Main

Range Of Product	Lexium integrated drive
Product Or Component Type	Motion integrated drive
Device Short Name	ILE
Motor Type	Brushless DC motor
Number Of Motor Poles	6
Network Number Of Phases	Single phase
[Us] Rated Supply Voltage	24 V 48 V
Network Type	DC
Communication Interface	EtherCAT, integrated
Length	174 mm
Winding Type	Medium speed of rotation and medium torque
Electrical Connection	Printed circuit board connector
Holding Brake	Without
Gear Box Type	Straight teeth gear, 4 stages
Reduction Ratio	54:1 (490:9)
Nominal Speed	73 rpm at 24 V 92 rpm at 48 V
Nominal Torque	10 N.m at 24 V 10 N.m at 48 V

Complementary

Transmission Rate	100 Mbits
Mounting Support	Flange
Motor Flange Size	66 mm
Number Of Motor Stacks	1
Centring Collar Diameter	16 mm
Centring Collar Depth	4 mm
Number Of Mounting Holes	4
Mounting Holes Diameter	4.4 mm
Circle Diameter Of The Mounting Holes	73.54 mm

Feedback Type	BLDC encoder
Shaft End	Keyed
Second Shaft	Without second shaft end
Shaft Diameter	10 mm
Shaft Length	25 mm
Key Width	16 mm
Supply Voltage Limits	1855.2 V
Current Consumption	7000 mA peak 5500 mA maximum continuous
Associated Fuse Rating	16 A
Commissioning Interface	RS485 Modbus TCP (9.6, 19.2 and 38.4 kbauds)
Input/Output Type	4 signals (each be used as input or output)
Voltage State 0 Guaranteed	-34.5 V
Voltage State 1 Guaranteed	1530 V
Discrete Input Current	10 mA at 24 V on/STO_A for safety input 3 mA at 24 V on/STO_B for safety input 2 mA at 24 V for 24 V signal interface
Discrete Output Voltage	2325 V
Maximum Switching Current	100 mA per output 200 mA total
Protection Type	Short circuit of the output voltage Overload of output voltage Safe torque off
Maximum Supply Current	0.1 A (power stage disabled) 6.8 A at 24 V 3.8 A at 48 V
Maximum Supply Current Nominal Output Power	6.8 A at 24 V
	6.8 A at 24 V 3.8 A at 48 V 112 W at 48 V
Nominal Output Power	6.8 A at 24 V 3.8 A at 48 V 112 W at 48 V 90 W at 24 V 20.9 N.m at 24 V
Nominal Output Power Peak Stall Torque	6.8 A at 24 V 3.8 A at 48 V 112 W at 48 V 90 W at 24 V 20.9 N.m at 24 V 20.9 N.m at 48 V
Nominal Output Power Peak Stall Torque Continuous Stall Torque	6.8 A at 24 V 3.8 A at 48 V 112 W at 48 V 90 W at 24 V 20.9 N.m at 24 V 20.9 N.m at 48 V
Nominal Output Power Peak Stall Torque Continuous Stall Torque Detent Torque	6.8 A at 24 V 3.8 A at 48 V 112 W at 48 V 90 W at 24 V 20.9 N.m at 24 V 20.9 N.m at 48 V 11.6 N.m 4.36 N.m
Nominal Output Power Peak Stall Torque Continuous Stall Torque Detent Torque Speed Feedback Resolution	6.8 A at 24 V 3.8 A at 48 V 112 W at 48 V 90 W at 24 V 20.9 N.m at 24 V 20.9 N.m at 48 V 11.6 N.m 4.36 N.m 12 points/turn motor 0.55° gearbox output
Nominal Output Power Peak Stall Torque Continuous Stall Torque Detent Torque Speed Feedback Resolution Accuracy Error	6.8 A at 24 V 3.8 A at 48 V 112 W at 48 V 90 W at 24 V 20.9 N.m at 24 V 20.9 N.m at 48 V 11.6 N.m 4.36 N.m 12 points/turn motor 0.55° gearbox output +/- 0.5 point
Nominal Output Power Peak Stall Torque Continuous Stall Torque Detent Torque Speed Feedback Resolution Accuracy Error Maximum Torsional Backlash	6.8 A at 24 V 3.8 A at 48 V 112 W at 48 V 90 W at 24 V 20.9 N.m at 24 V 20.9 N.m at 48 V 11.6 N.m 4.36 N.m 12 points/turn motor 0.55° gearbox output +/- 0.5 point 1 °
Nominal Output Power Peak Stall Torque Continuous Stall Torque Detent Torque Speed Feedback Resolution Accuracy Error Maximum Torsional Backlash Rotor Inertia	6.8 A at 24 V 3.8 A at 48 V 112 W at 48 V 90 W at 24 V 20.9 N.m at 24 V 20.9 N.m at 48 V 11.6 N.m 4.36 N.m 12 points/turn motor 0.55° gearbox output +/- 0.5 point 1 ° 441 kg.cm²
Nominal Output Power Peak Stall Torque Continuous Stall Torque Detent Torque Speed Feedback Resolution Accuracy Error Maximum Torsional Backlash Rotor Inertia Maximum Mechanical Speed	6.8 A at 24 V 3.8 A at 48 V 112 W at 48 V 90 W at 24 V 20.9 N.m at 24 V 20.9 N.m at 48 V 11.6 N.m 4.36 N.m 12 points/turn motor 0.55° gearbox output +/- 0.5 point 1 ° 441 kg.cm² 92 rpm 200 N (long-term operation)
Nominal Output Power Peak Stall Torque Continuous Stall Torque Detent Torque Speed Feedback Resolution Accuracy Error Maximum Torsional Backlash Rotor Inertia Maximum Mechanical Speed Maximum Radial Force Fr	6.8 A at 24 V 3.8 A at 48 V 112 W at 48 V 90 W at 24 V 20.9 N.m at 24 V 20.9 N.m at 48 V 11.6 N.m 4.36 N.m 12 points/turn motor 0.55° gearbox output +/- 0.5 point 1 ° 441 kg.cm² 92 rpm 200 N (long-term operation) 200 N (short-term operation)
Nominal Output Power Peak Stall Torque Continuous Stall Torque Detent Torque Speed Feedback Resolution Accuracy Error Maximum Torsional Backlash Rotor Inertia Maximum Mechanical Speed Maximum Radial Force Fr Maximum Axial Force Fa	6.8 A at 24 V 3.8 A at 48 V 112 W at 48 V 90 W at 24 V 20.9 N.m at 24 V 20.9 N.m at 48 V 11.6 N.m 4.36 N.m 12 points/turn motor 0.55° gearbox output +/- 0.5 point 1° 441 kg.cm² 92 rpm 200 N (long-term operation) 200 N (short-term operation) 10 N (long-term operation) 80 N (short-term operation)
Nominal Output Power Peak Stall Torque Continuous Stall Torque Detent Torque Speed Feedback Resolution Accuracy Error Maximum Torsional Backlash Rotor Inertia Maximum Mechanical Speed Maximum Radial Force Fr Maximum Axial Force Fa Service Life In Hours	6.8 A at 24 V 3.8 A at 48 V 112 W at 48 V 90 W at 24 V 20.9 N.m at 24 V 20.9 N.m at 48 V 11.6 N.m 4.36 N.m 12 points/turn motor 0.55° gearbox output +/- 0.5 point 1° 441 kg.cm² 92 rpm 200 N (long-term operation) 200 N (short-term operation) 80 N (short-term operation) 80 N (short-term operation) 2500 h bearing short-term operation 15000 h bearing long-term operation

Environment

Standards	EN 61800-3:2001, second environment IEC 61800-3, Ed 2 EN/IEC 50178 IEC 60072-1 EN 61800-3 : 2001-02 EN 50347 EN/IEC 61800-3
Product Certifications	UL TÜV cUL
Ambient Air Temperature For Operation	4055 °C (with power derating of 2 % per °C) 040 °C (without derating)
Permissible Ambient Air Temperature Around The Device	105 °C power amplifier 110 °C motor
Ambient Air Temperature For Storage	-2570 °C
Operating Altitude	<= 1000 m without derating
Relative Humidity	1585 % without condensation
Vibration Resistance	20 m/s² (f= 10500 Hz) 10 cycles conforming to EN/IEC 60068-2-6
Shock Resistance	150 m/s² 1000 shocks conforming to EN/IEC 60068-2-29
Ip Degree Of Protection	IP41 shaft bushing: conforming to EN/IEC 60034-5 IP54 total except shaft bushing: conforming to EN/IEC 60034-5

Contractual warranty

Warranty 18 months

Sustainability

Green PremiumTM label is Schneider Electric's commitment to delivering products with best-inclass environmental performance. Green Premium promises compliance with the latest regulations, transparency on environmental impacts, as well as circular and low-CO₂ products.

Guide to assessing product sustainability is a white paper that clarifies global eco-label standards and how to interpret environmental declarations.

Learn more about Green Premium >

Guide to assess a product's sustainability >





Transparency RoHS/REACh

Well-being performance

Mercury Free

Rohs Exemption Information

Yes



Pvc Free

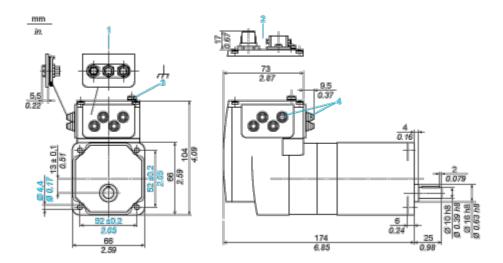
Certifications & Standards

REACh Declaration
Pro-active compliance (Product out of EU RoHS legal scope)
China RoHS declaration
Product Environmental Profile
The product must be disposed on European Union markets following specific waste collection and never end up in rubbish bins
End of Life Information
WARNING: This product can expose you to chemicals including: Lead and lead compounds, which is known to the State of California to cause cancer and birth defects or other reproductive harm. For more information go to www.P65Warnings.ca.gov

Dimensions Drawings

Integrated Drive with Straight Teeth Gear

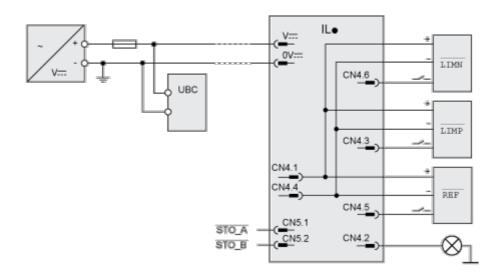
Dimensions



- 1 Accessories: I/O signal insert with industrial connectors
- 2 Option: industrial connectors
- 3 Earth (ground) terminal
- 4 Accessories: cable entries $\emptyset = 3 \dots 9 \text{ mm/}0.12 \dots 0.35 \text{ in.}$

Connections and Schema

Connection Example with 4 I/O Signals

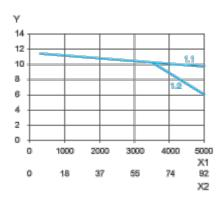


Product data sheet

ILE2E661PB1A3

Performance Curves

Torque Characteristics



- X1 Speed of rotation of motor in rpm
- X2 Speed of rotation of gearing in rpm
- Y Torque in Nm
- 1.1 Max. torque at 24 V
- 1.2 Max. torque at 36 V